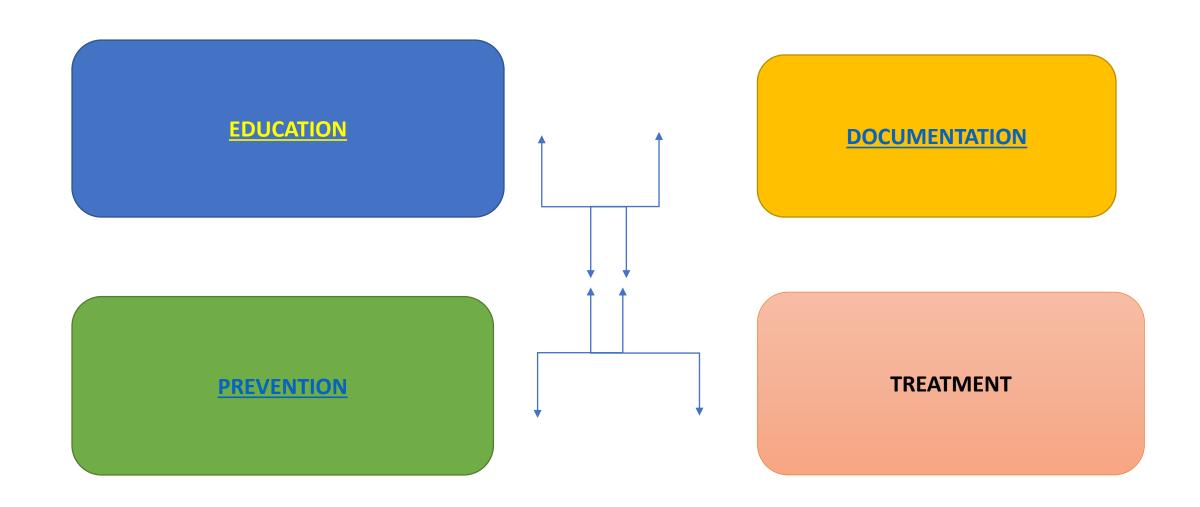
FIGHTING MUCOSITIS TOGETHER...

• Dr. Bolude, Dr. Razban, Dr. Chandra

4 MAJOR PARTS



EDUCATION

VIDEO


- PRE
- POSTTEST

DENTAL

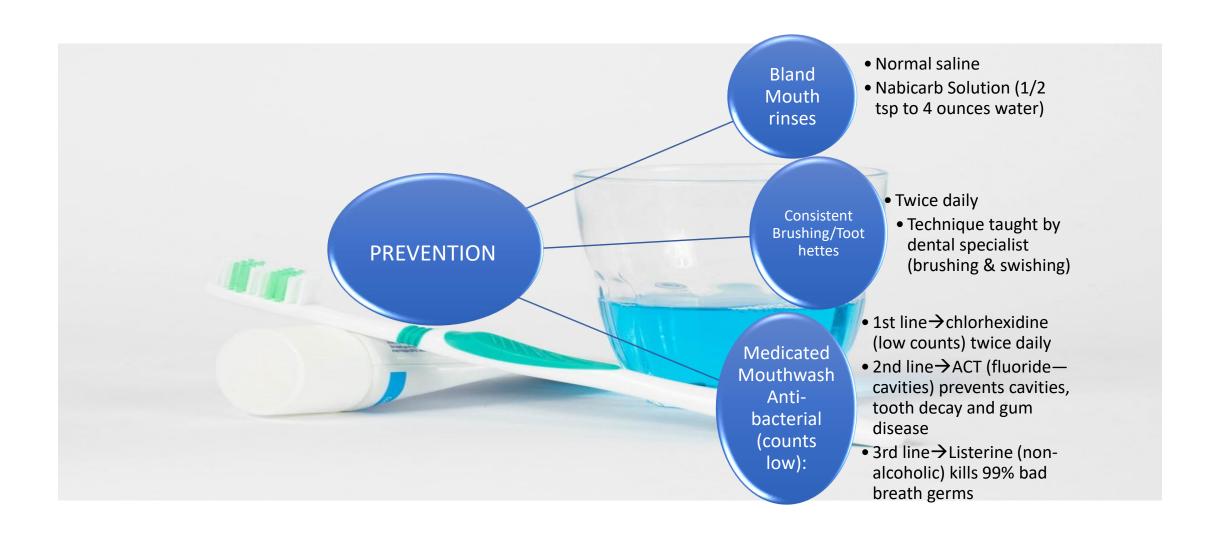
- DEMOS
- BRUSH
- RINSES

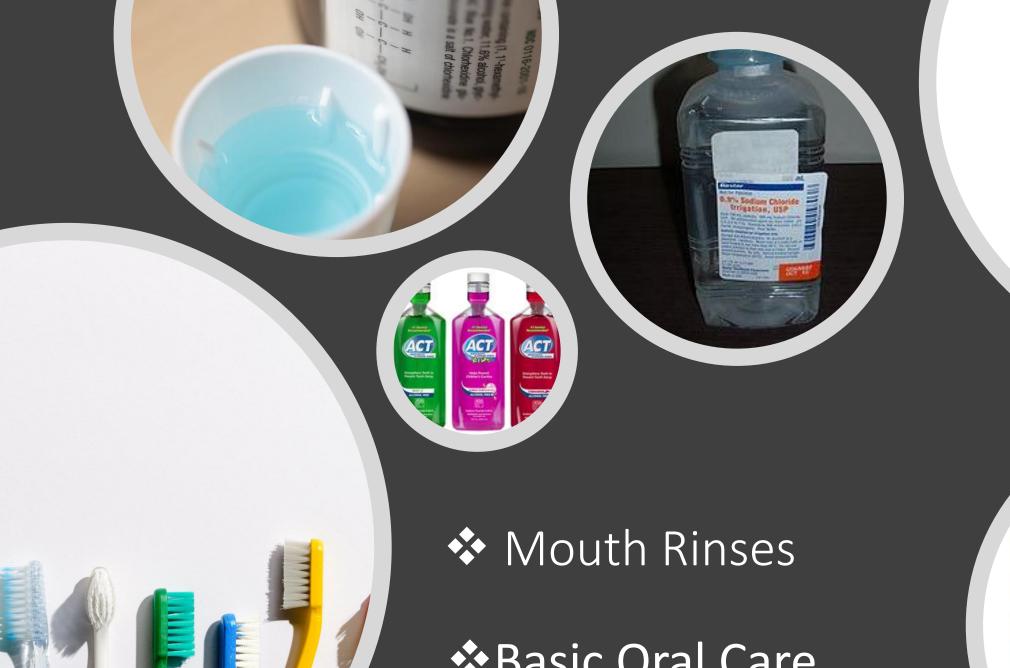
NURSE

- MUCOSITIS TEACHING
 - On admission for High Risk patients



PREVENTION







Basic Oral Care

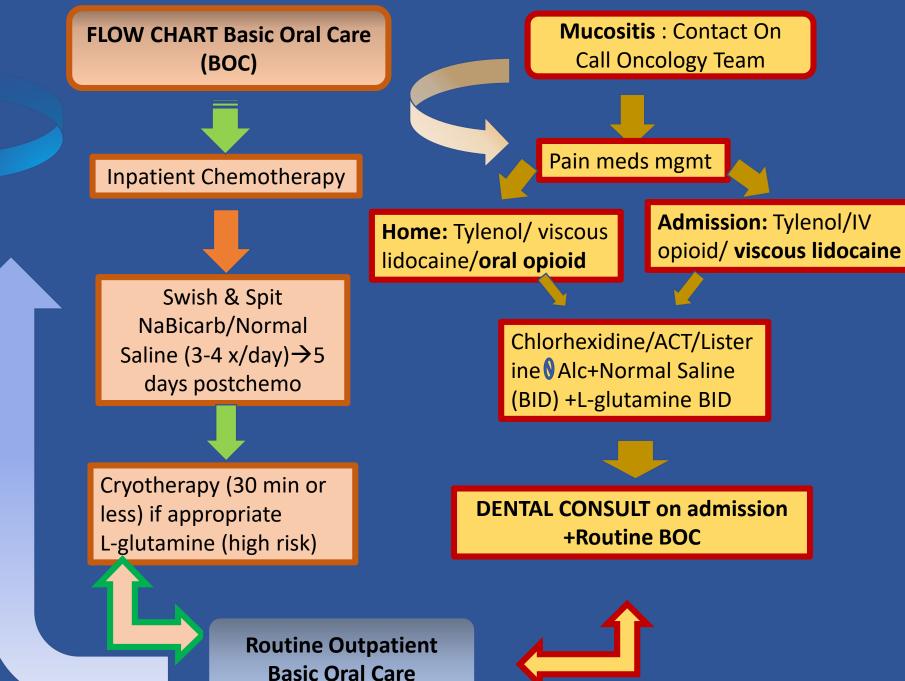


Routine Outpatient
Basic Oral Care

Brush Teeth BID (soft toothbrush/sponge)

Swish & Spit TID during chemo, (5 days post chemo)

Lanolin-Lip Balm BID



| Q | Brushing Technique | Bland Mouth Rinse Technique (NaCL or NaBicarb) | Medicated Mouth Wash (Chlorhexidine preferred) | Viscous Lidocaine | GENTLE REMINDERS |
|------------|--|---|---|--|--|
| WHY? | Decrease bacterial and plaque build-up | Decrease bacterial load in mouth | Anti-septic and prevents cavities | Pain Mgmt | Perform medicated CHX mouth rinse 2x/d duration of neutropenia from start of your chemotherapy |
| HOW? | 45 degree angle to gumline, small circles x 2 MIN | Swish & Spit x 30 SEC Balloon & sucking motion | 6-12 yrs=10ml >12 yrs= 15ml + Neutropenic | Swish and spit (prior to meals – effect~5-10 min) | Write down the date and time of your mouth rinse in your chemo journal |
| NEXT STEP? | Perform 30 min after eating and/or mouth rinse | Perform 3x/d with chemo and 5 days after | Chlorhexidine (CHX) ACT Listerine (non-Alc) | <3 yrs 4 doses in 12 hrs >3 yrs every 8yrs in 24hrs | **Call us right away if you develop any mouth sores!!! |

INPATIENT:

Daily In-Pt rounds w/ team when acute dental issue present

Assist mucositis / candidiasis / oral pain management

Hygienist: as needed

No Potential Dental Sources of Infection/Irritation Request Pediatric Dentistry Consult in Epic

Inpatient Pretreatment Oral Health Assessment & Radiographs w/in 24 hours

Non-urgent carious lesions/dental issues

Coordinate Dental
Care in Future

New Cancer Diagnosis

Page Pediatric Dentist on Call OUTPATIENT:

Referral to Pediatric Dentistry in Epic

Pre-treatment Oral Health Assessment & Radiographs w/in 72 hours at Pediatric Dentistry Clinic

+ Potential Dental
Sources of
Infection/Irritation

Urgent Dental Treatment (OR) (w/in 24hr)

Clearance Letter & Document in Epic

Non-urgent carious lesions/dental issues

Coordinate Dental
Care in Future

No Potential Dental Sources of Infection/Irritation

DOCUMENTATION

4 LOCATIONS 4 GRADES

_ips



A1: Upper lip



A2: Lower lip

Buccal mucosa



B1: Right side



B2: Left side

Tongue



C1: Dorsum of tongue



C2: Right lateral tongue



C3: Left lateral tongue

Palate



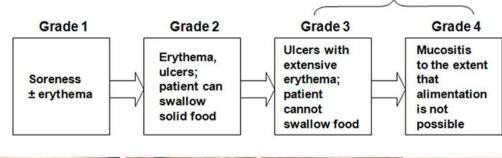
D1: Hard palate



D2: Soft palatearch of palate

World Health Organization's Oral Toxicity Scale

Severe Mucositis











To Our Amazing Families...

