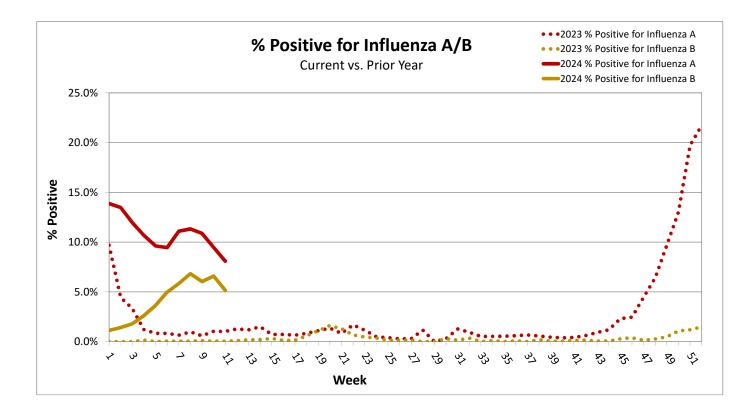
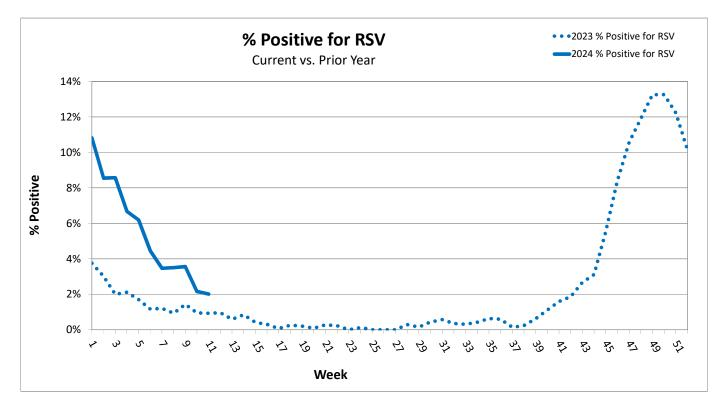
Week 11 - Week Ending Mar 16, 2024

For the week ending Mar 16, 2190 respiratory patient specimens were submitted for Influenza A/B and Respiratory

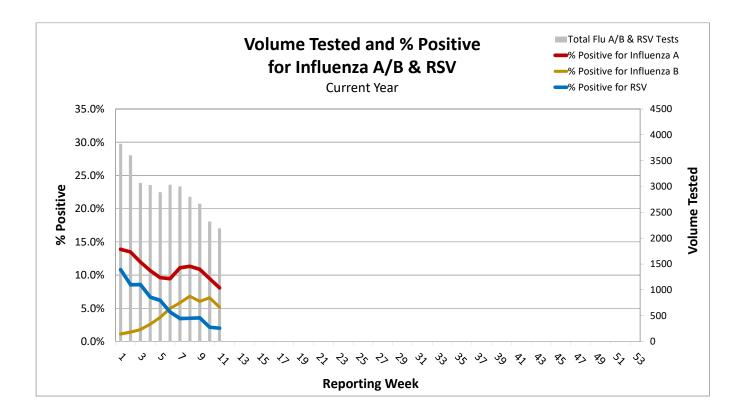
Syncytial Virus (RSV) testing.

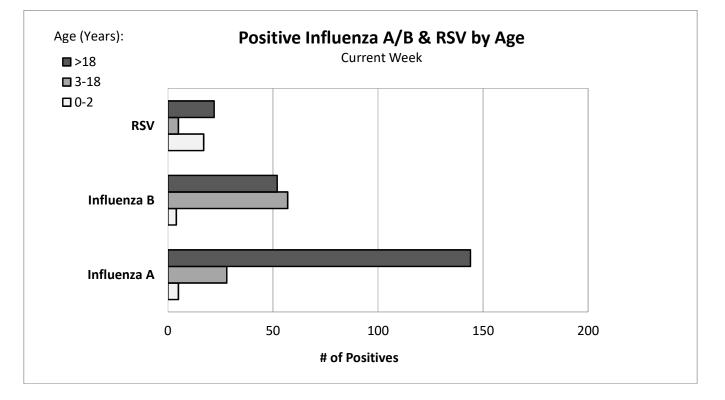
Influenza A was detected in 177 of 2190 specimens (8.1%). Influenza B was detected in 113 of 2190 specimens (5.16%). RSV was detected in 40 of 2190 specimens (2%).





Week 11 - Week Ending Mar 16, 2024

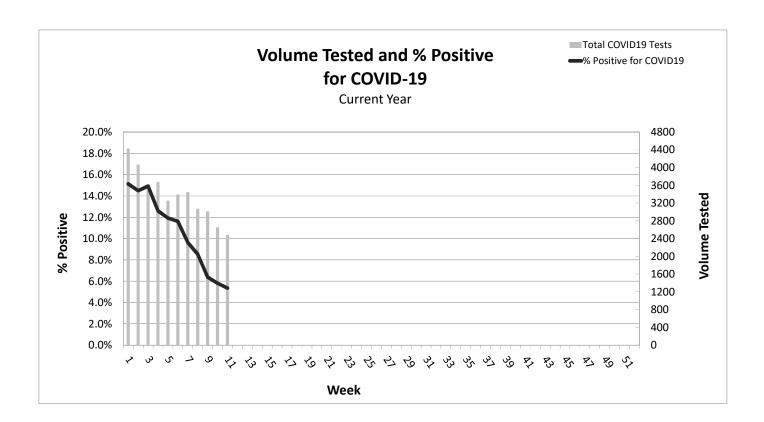


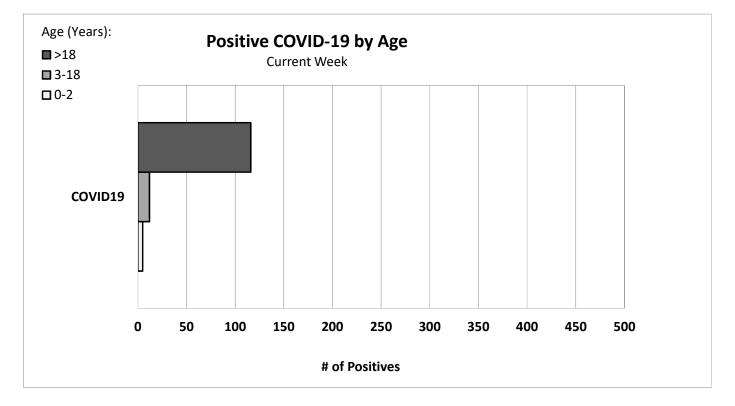


Week 11 - Week Ending Mar 16, 2024

For the week ending Mar 16, 2485 respiratory patient specimen were submitted for COVID-19 testing.

SARS-CoV-2 was detected in 133 of 2485 specimens (5.4%).





Week 11 - Week Ending Mar 16, 2024

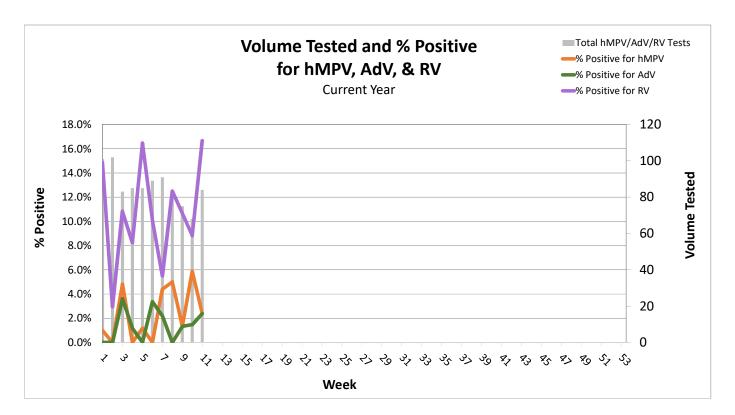
For the week ending Mar 16, 84 respiratory patient specimens were submitted for Human Metapneumovirus (hMPV),

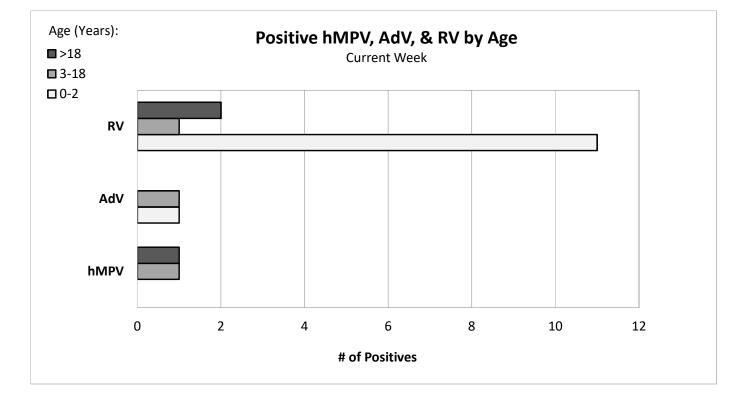
Adenovirus (AdV), & Rhinovirus (RV) testing.

hMPV was detected in 2 of 84 specimens (2.4%).

AdV was detected in 2 of 84 specimens (2.4%).

RV was detected in 14 of 84 specimens (16.7%).





Week 11 - Week Ending Mar 16, 2024

For the week ending Mar 16, 75 respiratory patient specimens were submitted for Parainfluenza (PIV) testing.

PIV1 was detected in 2 of 75 specimens (2.7%). PIV2 was detected in 0 of 75 specimens (0%). PIV3 was detected in 2 of 75 specimens (2.7%). PIV4 was detected in 0 of 75 specimens (0%).

