

## Inpatient Rehabilitation Patient Outcomes 2022

#### Program Overview

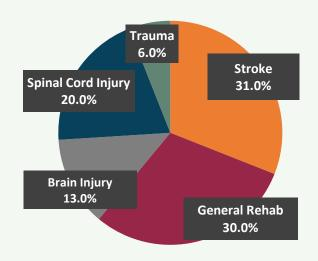


Patients receive 3 hours of therapy 5 days per week, with the opportunity for 2 additional hours of therapy over the weekend.

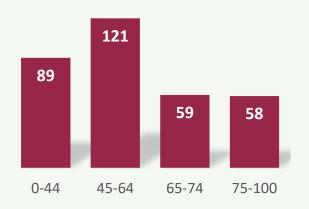
#### **Program Outcomes**

	URMC	NY State
Average Age	56	63
Patient Complexity	1.7	1.4
Average Length of Stay	21	18
Mobility Improvement	33.6	29.9

#### **Conditions Treated**

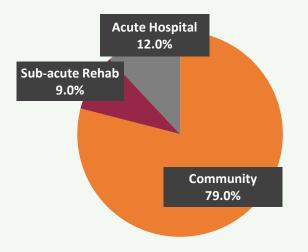






99% of patients were satisfied with their care

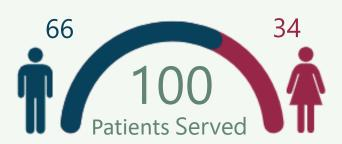
92% of patients were living in the community 3 months after discharge





# Stroke Rehabilitation Patient Outcomes 2022

#### Program Overview

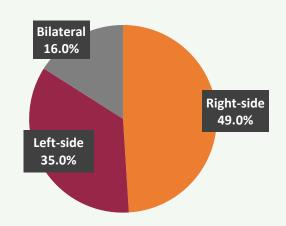


Patients receive 3 hours of therapy 5 days per week, with the opportunity for 2 additional hours of therapy over the weekend.

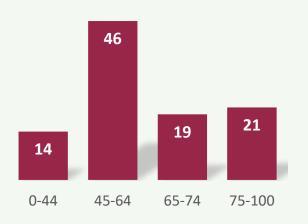
#### **Program Outcomes**

	URMC	NY State
Average Age	62	68
Patient Complexity	1.8	1.6
Average Length of Stay	20	18
Mobility Improvement	31.8	27.1

#### **Conditions Treated**

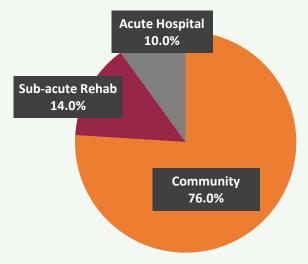


Age Distribution



98% of patients were satisfied with their care

95% of patients were living in the community 3 months after discharge





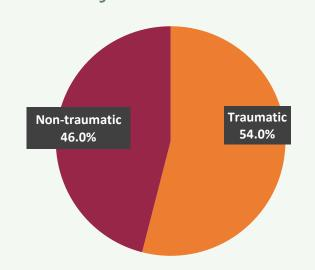
# Spinal Cord Injury Rehabilitation Patient Outcomes 2022

### **Program Overview**

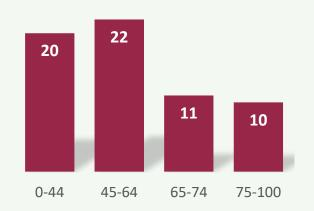


Patients receive 3 hours of therapy 5 days per week, with the opportunity for 2 additional hours of therapy over the weekend.

#### Age Distribution



**Injuries Treated** 

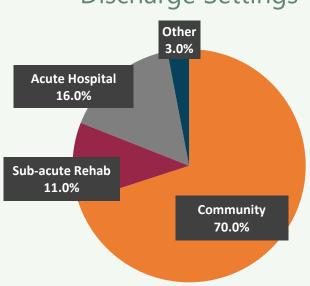


#### **Program Outcomes**

	URMC	NY State
Average Age	53	56
Patient Complexity	1.8	1.6
Average Length of Stay	28	24
Mobility Improvement	35	31

100% of patients were satisfied with their care

88% of patients were living in the community 3 months after discharge





# Brain Injury Rehabilitation Patient Outcomes 2022

### Program Overview

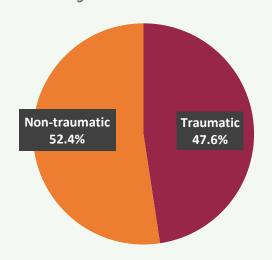


Patients receive 3 hours of therapy 5 days per week, with the opportunity for 2 additional hours of therapy over the weekend.

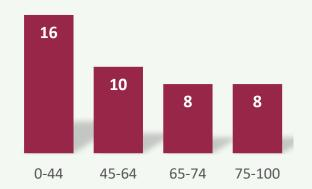
#### **Program Outcomes**

	URMC	NY State
Average Age	54	64
Patient Complexity	1.6	1.3
Average Length of Stay	22	17
Mobility Improvement	25	28

**Injuries Treated** 

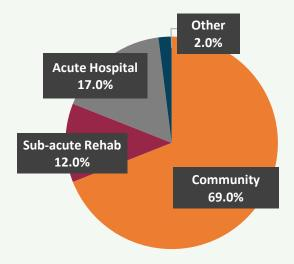


Age Distribution



97% of patients were satisfied with their care

80% of patients were living in the community 3 months after discharge





### Pediatric Rehabilitation Patient Outcomes 2022

### Program Overview



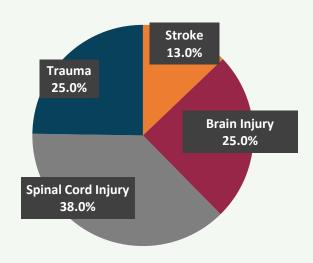
Patients receive 3 hours of therapy 5 days per week, with the opportunity for 2 additional hours of therapy over the weekend.

#### **Program Outcomes**



27
Average Length of Stay

#### **Conditions Treated**



Age Distribution

